EASM 2021 Technical Assitant User Guide

1. Register on Conftool

In order to be granted access to virtual event platform it is essential that you register on conftool via https://www.conftool.com/easm2021 using the same email address you wish to use for the festival. Please note the deadline to register for the respective events, as we cannot guarantee access should you have registered after that deadline.



ConfTool Conference Administration

Please log in to register for conference p	participation and to view your	registration and payment details.
If you have not yet created a user accour	nt, please do so now.	
Please note that the user accounts of the All users will have to create a new accounts.		nference were not transferred.
9	Account Login	
First time here?		
	Create account and register	for conference
Registered users		
E-mail or user name:	j.g.g.mueller@lboro.ac.uk	- S Forgotten your user name?
Password:		· 🕾 Forgotten your password?
	Login	




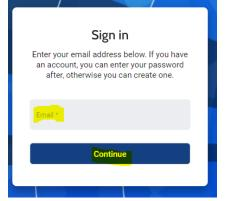


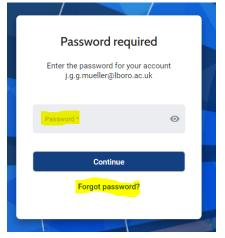
2. Create an Account on the MyEASM App

The entire EASM 2021 Festival will be hosted on the MyEASM app which is available as a mobile app for both Android and Apple devices. You are encouraged to **use the web app** for laptop and desktop users via a **chrome browser** to chair your session. The app is hosted by a company called Conference compass.

- 2.1 Click on the link to get to the EASM Web App (https://festival-easm.web.indrina.com/Landing)
- 2.2. Click on "Sign in with Email"
- 2.3 Sign in using the **same email** you used for registration on conftool. If you are using a different email address you will receive an error notification saying: "No Access The email address you specified is not on the attendee list".
- 2.4 If it is the first time you are accessing the web app you can **create a password** and just type it into the password box. If you previously downloaded the MyEASM app you might need to click on "forgot password" to reset it.









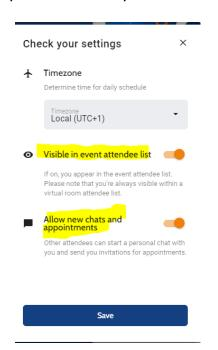


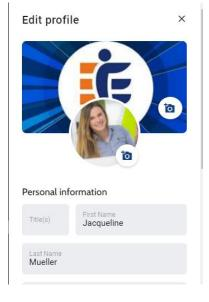
2. Create an Account on the MyEASM App

Now you are successfully logged into the MyEASM web app and are able to see the Event Program, list of Attendees, and Speakers. You might want to <u>update your Profile</u> the first time you log onto the web app.



2.5 Please go to the little arrow next to your name at the top right corner and select "edit public profile" to change your personal information, add a profile picture, or provide links to your LinkedIn or Twitter Account.





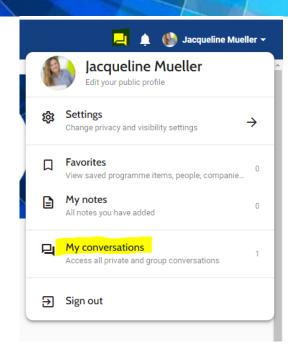
2.6 In order to **appear on the attendee list** and/or allow other attendees to send you a message via the app and use the conversation function, please enable those functions by selecting "settings" and ticking the to boxes.



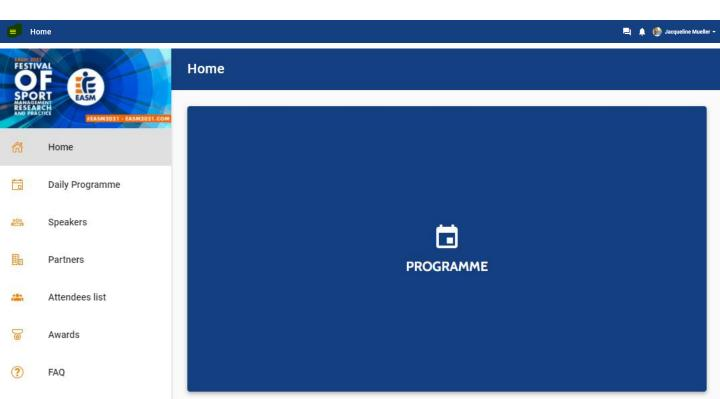


3. Using the EASM2021 Event App

3.1 To make use of the Chat/Conversation function in the MyEASM App please select "my conversations" to access all private and group conversations. If you receive a new message via the app, there will be a small number next to the conversation bubble.



3.2 Please click on the three lines at the top left next to home on the landing page of the web app to see the other available options (daily programme, speakers, partners, attendee list, awards, FAQ)



4. Accessing the (Virtual) Session as an ATTENDEE

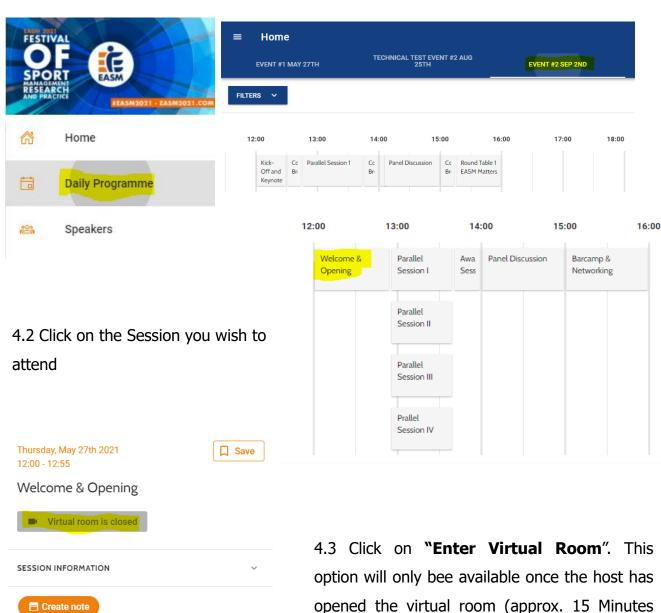
CHAIR

SPEAKERS

Valeska Homburg

ARD

4.1 Click on **daily programme** (2nd option from the top in the panel on the left). And Select the Event for which you want to see the programme



opened the virtual room (approx. 15 Minutes before the session begins) until then it will appear as "virtual room is closed".

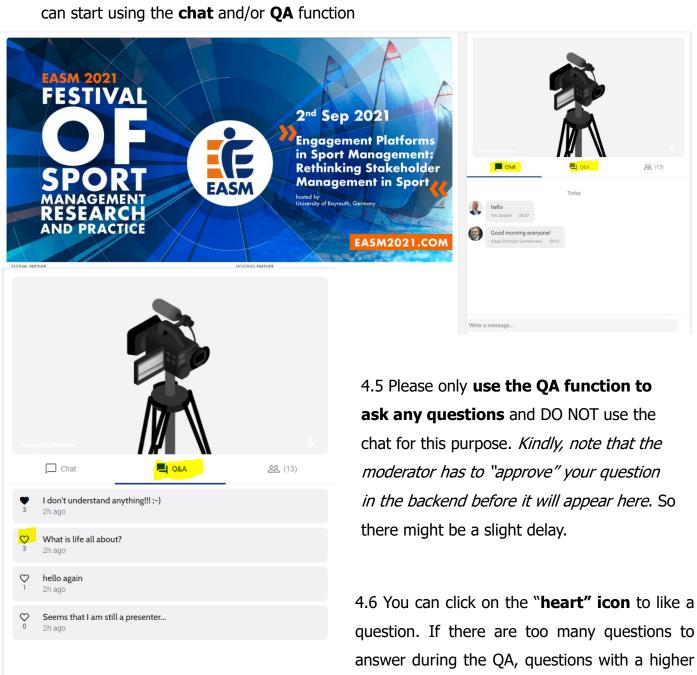


Ask a question



4. Accessing the (Virtual) Session as an ATTENDEE (cont)

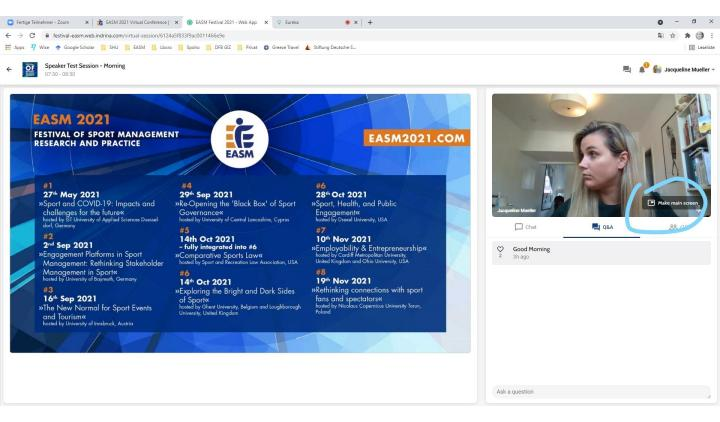
4.4 Before the session officially starts you will be in a "waiting room" where you can start using the **chat** and/or **QA** function



number of likes will be asked first.

4. Accessing the (Virtual) Session as an ATTENDEE (cont)

4.7 You can decide which of the two screens you would like to see bigger (presentation OR speaker). In order to change the view, simply click on **"Make main screen".**



4.8 Please note that as an attendee you **WILL NOT** be able to turn on your **microphone or camera**. You are encouraged to use the chat function to interact with other attendees and use the QA function to ask any questions you might have.

*Should you participate in any round table sessions, you will be able to use your camera and microphone.

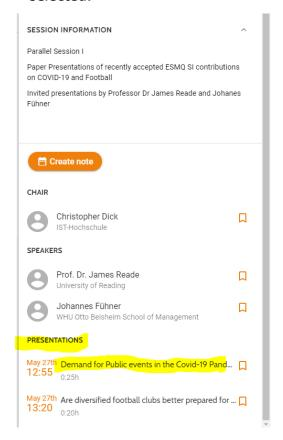




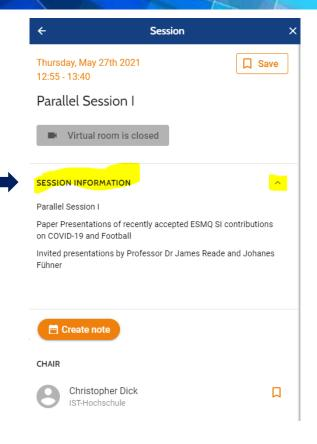
5. Information on the Session, Chairs,

and Presentations

5.1 Click on "Session Information" to see more information on the respective session. You can also see who will be the Chair, Speakers of the session you selected.



5.2 Click on **"Presentations**" and select the presentation you wish to know more about. This will open a pop-up window that shows you the abstract of the presentation you've selected.





Research question: This study looks at stadium attendances in elite-level European football, to suggest how people responded to the initial COVID-19 outbreak. This offers insight into how professional sports will emerge from social lockdowns and competition taking place behind closed doors. Research methods: The analysis focuses on the top leagues of England, Italy, France, Spain and Germany. Using panel data methods and exploiting the variation in day-to-day attendances in these leagues, the impacts on implied spectator demand from the news of confirmed COVID-19 cases and deaths can be quantified. Results and Findings: In Italy, England and





6. Accessing the Session as a MODERATOR/ TECHNICAL ASSITANT

6.1 Prior the start of conference you will receive an <u>email</u> from <u>"EASM Festival 2021</u>" (Eureka) inviting you as a <u>"Virtual Room Moderator</u>". Please click on <u>"open dashboard</u>" to access your assigned session (*kindly remember to log-into the session at least 30 minutes ahead of sheadule*).

You are invited as Virtual room speaker for "Virtual Test Speaker" at EASM Festival 2021


Dear Jacqueline Mueller,

You have been invited as a Virtual room speaker for the session "Virtual Test Speaker" at the EASM Festival 2021. Please click the button below to access your personal Virtual room speaker dashboard.



Sign in or create an account using the same email address as you have been invited with. We advise you to get familiar with the platform in advance.

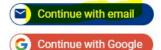
6.2 In the new window that opened please select "sign in or create an account here" and select "continue with email" afterwards. (please remember to use the <u>same email</u> you used for registration on conftool and for creating your accoint on the MyEASM app)





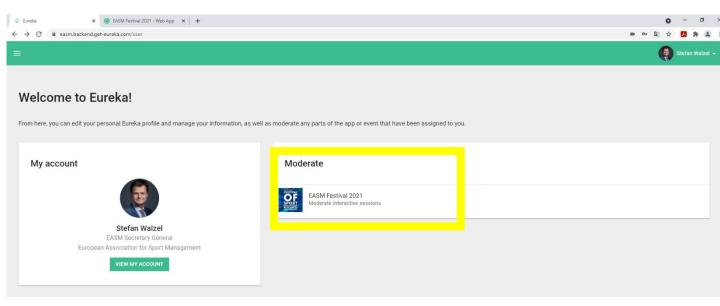


Sign in to moderate sessions, chat and the social wall.

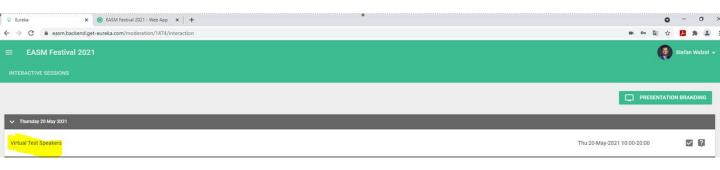


6. Accessing the Session as a MODERATOR (cont)

6.3 Once you have successfully entered your log-in details you will be taken to the backend of the MyEASM App (Eureka) where you can see a list of the Events that you have been invited to moderate. Please click on "EASM Festival 2021"



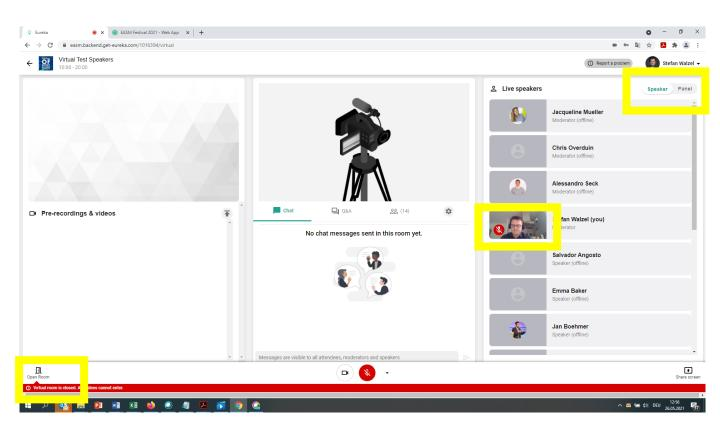
6.4 In the new window you will see a list of all sessions you have been invited to as a moderator/ technical asstistant. Please **click on the session** you wish to enter as a TECHNICAL ASSISTANT



6. Accessing the Session as a MODERATOR (cont)

6.5 You are now in the virtual room and will be able to see the "moderator dashboard". Here you can turn your camera/ microphone on, share your screen, upload slides, or engage in the Chat and QA. Most importantly you will be in charge of selecting the active speaker and making questions visible to the chair.

(Kindly note that attendees and others will be able to hear you once the session live if you have your microphone on. This is the case even if you are not selected as the active speaker and they cannot see you. Therefore, we recommend <u>having your microphone and camera off once the session starts</u>)



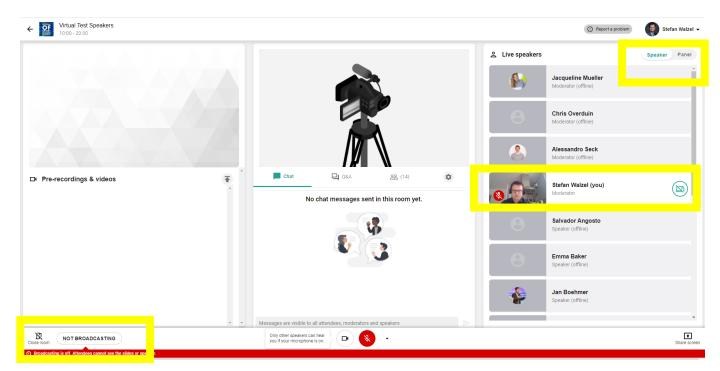




7. Faciliating the Session

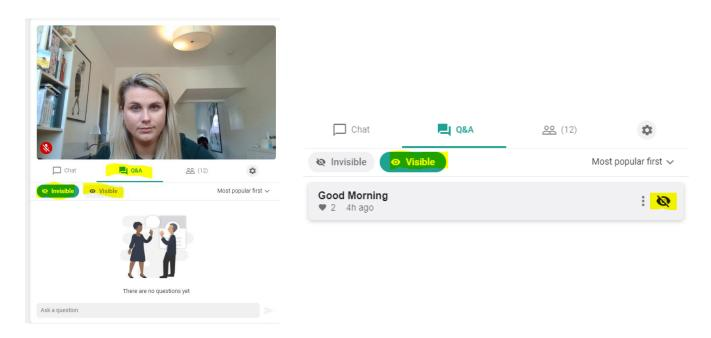
- 7.1 Please select "Open Room" at the bottom left (30 Minutes before session start)
- 7.2 Please click on "**not broadcasting**" to start the broadcasting (Shortly before session starts)
- 7.3 You can select the live speaker that the audience will see by either clicking on their video (right panel under live speaker)
 - Alternativley, you can select the little icon on the far right next to their name to unselect them as the active speaker
- 7. 4 For the QA part, please select "**panel**" at the top right and ask the chair as well as the speaker to have their cameras and microphone on so that both can be seen by the audience.

To switch back to only showing one active speaker please select "**speaker**" at the top right



7. Facilitating the Session (cont)

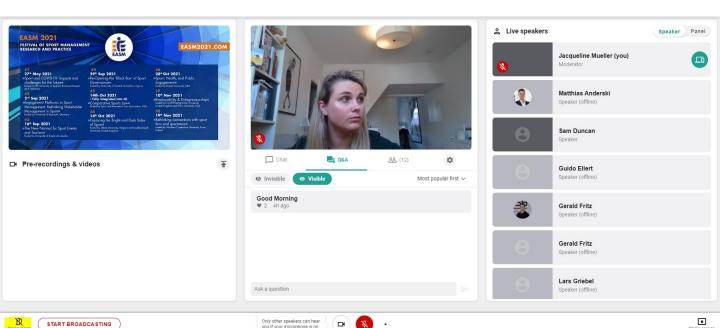
7.5 It is your responsebility to monitor the **QA** for new questions. **Questions** asked by participants will appear under the "invisible" section first and you will have to **make them visible** to the audience by clicking on the "**eye**" **icon** next to them



- 7.6 Select the **Chair** of your session as the **active speaker** in the beginning of your session to let them open the session and welcome attendees.
- 7.7. Afterwards, select the **first speaker** to let them present their work
- 7.8 For the **QA** we recommend you use the "**Panel**" option to show the video of the Chair as well as the Spaker (*Note: plase ask the other speakers to have their camera and microphone off during this time as they would appear in the panel otherwise as well).*
- 7.9 After 5-6 Minutes of questions, you will need to select the **next speaker as the active presenter.**

7. Facilitating the Session (cont)

- 7.10 Once the final speaker has presented their work and the QA has finished, please stop the broadcasting by clicking on "**stop broadcasting**" at the bottom left of your moderator dashboard.
- 7.11 During this time the room will still be open and participants and speakers can engage via the **chat and QA function**. Attendees can no longer hear or see the speakers, but speakers can communicate with the chair or technical support.
- 7.12 Please **close your room** when the next session in the programme is sheaduled to start so that participants can make their way to the next room.







8. Different roles and responsibilities

Moderator (Technical Assistant)

Each session is led and moderated by a chair. The chair is supported by you the technical assistant who ensures a smooth technical process in the background. You are responsible to manage the active speakers and change between them. It is responsibility to **open the room (30 minutes before schedule)** and **start the broadcasting (approx. 2 Minutes before schedule).** Technical Support will be directly invited to their session via email and are asked to access the session by using the appropriate link, which they received via email from EASM Festival 2021 (Eureka).

Chair

The chair is responsible for the moderation of the session. They welcome the participants, briefly introduce the speakers and give the floor to the presenters. They also lead the discussion and select the questions. The chair is also responsible for keeping the time and to the schedule. Chairs have audio and video rights and are asked to join the virtual room 25 minutes ahead of schedule.

Speaker

Speaker will be directly invited to their session via email. Speakers are asked to join the virtual room 25 minutes ahead of sheadule to allow time for a final test. Speakers have audio and video rights and can share their screen or upload their slides as a PDF. Shortly before they start their presentation, the technical assistant (moderator) will select the speaker so they can be seen by the audience.

Attendee (Conference delegate)

Conference delegates have no audio and video rights, but can engage via the chat and QA function.





9. Round Tables

Participation in any round table events is **restricted to 15 participants per session**.

There is no opportunity to pre-register for the round tables and places will be allocated on a first-come-first-serve basis.

Should a round table session be up to full capacity you will not be able to join the discussion on this occasion.

Please note that you will be able and are encouraged to turn on your camera and microphone in round table sessions to actively engage in the conversation.

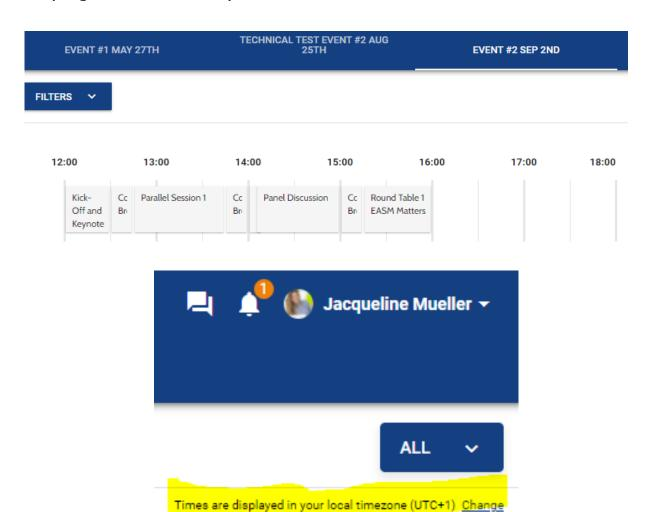
Depending on demand EASM will run popular round tables at each event to give different participants the opportunity to make use of them.





10. Time Zone

Please note that all **times** in the festival program published on the easm2021 website refer to the **Central European Summer Time**(CEST) zone (Berlin, Brussels, etc.). On the web-app times might be displayed in your local timezone, so please make sure you are reading the programme accuratley.







General Technical information

Please take note of the following general technical information to ensure good video and audio quality:

- Choose a uniformly and brightly lit place.
- Align your camera so that you are clearly visible in the screen. The camera should be at about eye level.
- Make sure the **background** is well-ordered and calm.
- Use a **stable internet connection** via LAN with sufficient bandwidth, but at least 10 Mbit/s (ideally do not use wifi).
- Ideally use a **headset** for optimum audio quality.

Before you open the link for a virtual room of the EASM2021 Festival, please note the following specific technical information.

 To ensure the best possible quality we recommend **Chrome** at the most stable and consistent browser for accessing the Virtual Rooms. The platform is compatible with the latest versions of the following browsers: Google Chrome, Firefox, Microsoft Edge. The web app is not compatible with Internet Explorer.

Useful links for technical problems with Conference Compass / the MyEASM App

- Trouble Shooting:
 http://support.conferences.cc/en/articles/4778143-troubleshooting-the-virtual-event-platform
- Speaker/Chair Dashboard
 http://support.conferences.cc/en/articles/4387584-speaker-dashboard
- Moderator/Technical Assistant Dashboard
 http://support.conferences.cc/en/articles/4387383-moderator-dashboard
- Emergencies:

Call Jacqueline Mueller via +447398247081 or contact her via email (<u>info@easm2021.com</u>). Please use the technical support whats app group for any other (less urgent) questions.

Access to platform as an attendee

https://festival-easm.web.indrina.com/Landing

